


'H' Series: OEM PC/SC Contactless Couplers

H663 / H663-USB / TwistyWriter HSP / CrazyWriter HSP



SpringCard 'H' Series benefits

SpringCard 'H' Series is a complete family of OEM readers/writers covering all **13.56MHz RFID and NFC standards** and implementing the PC/SC standard over USB (CCID).

Designed with ease of use, interoperability and compliance to standards as primary objectives, SpringCard 'H' Series takes benefit of the high speed USB interface and a fast CPU to ensure short transaction times, a key feature when it comes to card reading or issuing in-the-field.

In addition to these first-class RFID and NFC performances, the **SpringCard H663 'C'** and the **SpringCard CrazyWriter HSP** include a smart card interface (ISO 7816) with **up to 4 slots for SIM/SAM cards** and 1 slot for a **ID-1 card**. This makes these products an all-in-one contact + contactless solution.





MADE FOR OEMS

The SpringCard OEM PC/SC Couplers are designed to be integrated in a larger equipment: automated vending machine, POS, turnstyle at a gate, card printer, card issuing machine, kiosk...

SpringCard has a strong experience and commitment in providing industrial-grade solutions. The OEM PC/SC Couplers family is a guaranteed long-life product line. Most products in our portfolio share the same dimensions and electrical characteristics, which allows a smooth transition from one generation to the next one.

DEVELOPMENT MADE EASY

Thanks to the widely adopted PC/SC standard and to a strong support of market-leading technologies (MIFARE, NFC Forum tags...), SpringCard OEM PC/SC Couplers close the gap between the 'contact' smart card and the contactless/RFID worlds.

Drivers are available for Microsoft Windows, Linux and MacOS X. SpringCard provides a free SDK as well as an efficient support service to help your developers create your solution smoothly and quickly.



NFC / RFID @ 13.56MHz Reader/Writer

MIFARE Classic, MIFARE DESFIRE*, MIFARE PIUS*,
MIFARE UltraLight*, SmartMX*, NTAG*...
FeliCa (ID only), FeliCa Lite-S
Calypso CD21, CD97, GTML (incl. Innovatron Radio Protoco
Infineon SLE66, ST MicroElectronics ST19, Atmel AT88
ST MicroElectronics SR, SRI, SRIX, Atmel CryptoRF
Inside Secure PicoTag / HID iClass



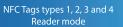








NFC «peer to peer» initiator, passive communication mode (SNEP over LLCP in SDK)



NFC objects in card emulation mode













3

H663 OEM PC/SC Module without antenna



Contactless and RFID

- The **H663** Module supports any T=CL contactless smartcard (ISO 14443), including Calypso transport cards and all families of MIFARE cards.
- The **H663** Module is able to read/write any NFC Forum Tag as well as virtually any RFID chip in the ISO 15693 or ISO 18000-3 mode 1 standards.
- There are 2 versions: the **H663** 'A' is designed to drive an unbalanced (asymetric) antenna, where the **H663** 'S' is designed to driver a balanced (symetric) antenna.





Contact smartcard and SIM/SAM

- The 'C' subversions of the **H663** Module are able to drive one T=0 or T=1 smartcard or SIM/SAM directly, with no external component but the SIM/SAM connector.
- Thanks to an optional expansion circuitry, the number of slots goes up to 5: 4 SIM/ SAM slots and 1 ID-1 slot.
- Combining a small footprint and the support of high-speed SAMs in a single device, the H663 'C' is the ideal module for any application where security and transaction speeds are key concerns.

Versions and order codes

- SC14182: H663S Contactless PC/SC Module (unbalanced)
- SC14184: H663A Contactless PC/SC Module (balanced)





H663-USB OEM PC/SC Coupler

At a glance

- The **H663-USB** Coupler is the ready-to-use version of the **H663S** Module.
- Its **69x45mm antenna** ensure a communication range up to 75mm with current contactless cards, and 30mm in worst-case scenario.
- The antenna holds the Module itself and a 5-pin industrial-grade connector for USB, making it a single-part **drop-in solution** to add NFC/RFID features to any embedded system supporting PC/SC over USB.
- The geometry and mounting holes are the same as the one of earlier **SpringCard** products, making H663-USB suitable to upgrade your existing solution based on K531, K632 or K663.

Order code

■ SC3016: H663-USB Contactless PC/SC Coupler



'NAKED' MODULE WITHOUT ANTENNA OR READY-TO-USE COUPLER WITH ANTENNA?

WITH ANTENNA



SpringCard OEM contactless couplers feature a 45x69mm antenna

This size is optimized for ID-1 cards, and will work out of-the box with all classes of PICCs (1,2,3,4, 5 and 6)

Typical range is up to 0.5 to 5cm for most cards, more to 7.5cm for some of them

You'll find also in SpringCard's portfolio a few different antennas



WITHOUT ANTENNA



A custom antenna (PCB or flex) will fit exactly into your design. Smaller sizes are possible

Knowing precisely the requirements of your system is the key to designing the perfect antenna that would cover your needs

There are application notes to draw the coil and calculate the tuning circuit, but designing a RFID antenna remains touchy!

SpringCard has a strong experience in the matter



SOLUTIONS?

Contact us to choose the antenna that will match to your specific requirement (greater or shorter operating distance, tag smaller than class 6 PICC....)

SpringCard is able to draw prototype and validate the very antenna you need.
Contact us for a quote!

At a glance

- The TwistyWriter HSP Coupler provides exactly the same features as the H663 Module and H633-USB Coupler, with the benefit of a remote antenna connected through a twisted 4-wire cable.
- The flat **69x45mm antenna** ensure a communication range up to 75mm with current contactless cards, and 30mm in worst-case scenario.

 Custom antennas could be offered
- The 69x45mm main board holds the Module. Both a 5-pin connector and a standard mini-B jack provide USB connection.

Order code

■ SC14190: TwistyWriter HSP Contactless PC/SC Coupler with remote antenna, 69x45mm antenna and 30cm cable for antenna incl. (USB cable not incl.)



CHOOSING BETWEEN A BALANCED OR AN UNBALANCED ANTENNA

UNBALANCED (ASYMETRIC)



The antenna is made of a single coil and a ground layer for shielding

A 50ohm matching circuit is required to connect the antenna to the reader through a single-core coaxial cable

Thanks to the coaxial cable, the distance between the reader and the antenna may reach 1.5m

Due to the tolerances on the PCB, a trimming capacitor is required to achieve the exact match

In some situations, the trim may also be used to adapt the antenna's tuning to a particular environment (conductive materials in the nearby)



BALANCED (SYMETRIC)



The antenna is made of two coils.

One turns clockwise,
the other anti-clockwise

There's no matching circuit. The antenna is connected to the reader using 3 lines: P, M and Gnd (ground)

We recommand using 2 twisted pairs (P+Gnd, M+Gnd). The cable shall be no longer than 30cm

No trimming and no shielding are required

A balanced antenna offers better performances than an unbalanced antenna of the same size and is easier to design



PRODUCTS?

CrazyWriter-HSP is a typical example of a contactless coupler with a remote unbalanced antenna

Choose H663A module if you plan to use a custom unbalanced antenna

TwistyWriter-HSP is a typical example of a contactless coupler with a remote balanced antenna


H663-USB also has a balanced antenna (but not remote)

Choose H663S module if you plan to use a custom balanced antenna

5



CrazyWriter HSP Multi-interface OEM PC/SC Coupler with remote antenna (unbalanced)



Contactless and RFID

- The CrazyWriter HSP Coupler provides exactly the same features as the H663 Module and H633-USB Coupler, with the benefit of a remote antenna connected through a single microcoax 50Ω cable.
- The flat **69x45mm antenna** ensure a communication range up to 75mm with current contactless cards, and 30mm in worst-case scenario. Custom antennas could be offered.
- The 'Dual' version is able to drive **2 antennas** in a round-robin scheme

Contact smartcard and SIM/SAM

- The 69x45mm mainboard holds 1 slot for a ISO 7816 SIM/SAM card.
- An optional daughter board brings up the product's capabilities to 4 SIM/ SAM slots
- A 8-point connector is available to connect a **ID-1** smart card socket.
- The **CrazyWriter HSP** supports T=0 and T=1 up to TA1=97 (500kbps) as well as the Calypso 'HSP' protocol.
- 5V, 3V and 1.8V cards are supported; each slot could be configured individually for EMV or ISO mode.

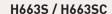


Versions and order codes

- **SC0168: CrazyWriter HSP** Contact & contactless PC/SC Coupler with 1 SAM and 1 remote antenna (50Ω)
- SC14148: CrazyWriter HSP Dual Contact & contactless PC/SC Coupler with 1 SAM and 2 remote antennas (50Ω)
- SC0168: 3 SAM daughter board for CrazyWriter HSP or CrazyWriter HSP Dual
- SC0170: ID-1 smart card slot for CrazyWriter HSP or CrazyWriter HSP Dual

6

Technical data



H663A / H663AC









		000000000	O O
RFID/NFC Standards	ISO 14443 A-B, ISO 15693, NFC peer-to-peer (ISO 18092 initiator, passive communication mode)		
Carrier frequency	13.56MHz (RFID HF, NFC)		
RF field level			Typ. 3A/m at 0.5cm
Operating distance	Depends on antenna		Typ.: 0.5-5cm, up to 7.5cm ^[2]
Card/tag baudrate	26kbps (ISO 15693), 106/212/424/848kbps (ISO 14443), 212/424kbps (ISO 18092)		/424kbps (ISO 18092)
Antenna	Balanced, not included [1]	Unbalanced, not included [1]	Integrated, 69x45mm, balanced [3,4]
Distance antenna/module	Up to 25cm using 2 pairs (twisted)	Up to 150cm using a 50Ω coax.	N/A
Smartcard interface(s)	SC/AC versions only: supports up to 4 SIM/SAM cards and 1 ID-1 smartcard slot through optional smartcard multiplexe		-
Standards Card clock / baudrate	ISO 7816-3 and -4 (T=0, T=1) Card clock : 4MHz / card baudrate : up to 250kbps (TA1=96)		-
Power class	Depends on external hardware		-
Connectors	4 x 10 pins, 2	2.54mm step	USB: JST SHR-5 JST SHR-8 (control pins + serial option)
Communication with host	USB 2.0 (1.1 compliant) 12Mbps - powered by the host (< 400mA @ 5V)		
Standard	CCID 1.1 profile - PC/SC v 2.01		
Drivers & SDK	PC/SC driver for Windows / works with PCSC-Lite under Linux, Mac OS X and other Unix systems. Free SDK for SpringCard PC/SC couplers		
Size (WxHxD)	26 x 31	x 9mm	69 x 45 x 11mm
Environment			
Temperature	Operating: -25°C - +70°C/Storage: -40°C - +80°C		
Humidity	0 – 90% (non condensing)		
MTBF	500 000 hours		
Approvals	Radio : EN 300 330 - EMC : EN 301 489 - CE mark – FCC class B part 15 (pending/on request)		
Environmental	RoHS, WEEE		
Warranty	2 years		

designing antennas. Please contact our sales team if you need a custom antenna.

(2) The actual max. operating distance depends heavily on the card/tag's characteristics, on the baudrate and on the environment.

(3) This antenna size (69x45mm) is optimized for communication with ID-1 sized cards/tags. The antenna features a ferrite shield on the back.

(4) SpringCard's portfolio contains various

antenna sizes and shapes. Don't hesitate to contact our sales team in order to select the best

(1) SpringCard has a strong expérience on

(5) Other lengths available on request.

antenna for your very project.

TwistyWriter HSP

CrazyWriter HSP

CrazyWriter HSP Dual







ISO 14443 A-B, ISO 15693, NFC peer-to-peer (ISO 18092 initiator, passive communication mode)

13.56MHz (RFID HF, NFC)

Typ. 3A/m at 0.5cm

Typ.: 0.5-5cm, up to 7.5cm [2]

26kbps (ISO 15693), 106/212/424/848kbps (ISO 14443), 212/424kbps (ISO 18092)

Remote, balanced, 69x45mm [3,4]	Remote, unbalanced, 69x45mm [3,4]	2 x Remote, unbal., 69x45mm ^[3,4]
25cm 4-wire twisted cord (5)	50 cm micro-coax. (5)	2 x 50cm micro-coax. (5)
1 x ID-000 SIM/SAM slot	1 x ID-000 SIM/SAM slot on main board. Optional 3 x ID-000 slots board	

ISO 7816-3 and -4 (T=0, T=1)

Card clock: 4MHz / card baudrate: up to 250kbps (TA1=96)

B (3V)	A,B or C (5V, 3V, 1.8V)
USB: JST SHR-5 and mini type-B JST SHR-8 (serial option)	USB: JST PHR-4 and mini type-B JST SHR-8 (serial option) ID-1 card: JST ZHR-8 (contacts) + JST PHR-2 (presence)
antenna: JST SHR-4	antenna(s): micro coax

USB 2.0 (1.1 compliant) 12Mbps - powered by the host (< 400mA @ 5V)

CCID 1.1 profile - PC/SC v 2.01

PC/SC driver for Windows / works with PCSC-Lite under Linux, Mac OS X and other Unix systems.

Free SDK for SpringCard PC/SC couplers

Main board: 69 x 45 x 15mm / antenna: 69 x 45 x 3mm

Operating: -25°C - +70°C/Storage: -40°C - +80°C

0 – 90% (non condensing)

500 000 hours

Radio: EN 300 330 - EMC: EN 301 489 - CE mark - FCC class B part 15 (pending/on request)

RoHS, WEEE

2 years



For any questions or further information please contact us info@springcard.com

YOUR EXPERT IN CONTACTLESS SOLUTIONS

SpringCard offers a wide range of products to meet as many needs and use cases as possible.

With a 15-year experience in contactless smartcards, communication technologies and development on embedded or mobile systems, SpringCard R&D Team is also a valuable partner to design your own solution or product.

SpringCard in the world

Angers - Paris - Strasbourg San Diego - San Francisco - Sydney - Tokyo



www.springcard.com

SpringCard and the SpringCard logo are registered trademarks of SPRINGCARD SAS.

MIFARE, MIFARE Classic, MIFARE DESFire, MIFARE Plus, MIFARE UltraLight, ICODE, SmartMX, NTAG are registered trademarks of NXP B.V. and are used under license.
FeliCa is a registered trademark of Sony Corporation. Tag-it is a trademark of Eluetooth SIG, Inc.
Some icons made by Freepik, Elegant Themes, Sarfraz Shoukat, Picol, Situ Herrera, Icomoon, Icons8, OCHA from www.flaticon.com

We reserve the right to change specifications, product descriptions, or to stop manufactuting a product, at any time and without prior written or oral notice.

Non-contractual pictures and drawings.

